## Installation Manual for the Flexible Joint (Flange Connection)

## Z-2000NW



# Installation Procedure

# 1. Before installation

Table1 Parts List

No.	Name	Material
1	Bellows	Stainless steel 304
2	Braid	Stainless steel 304
3	Ring cover	Stainless steel 304
4	Split ring	Forged steel
5	Loose flange	Carbon steel
6	Gasket	Joint sheet without asbestos

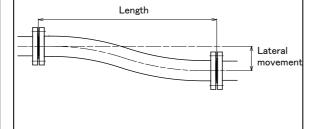
- Please confirm whether the diameter is correct.
- Please confirm whether there is any damage of sealing surface.

## 2. Installation

1 Install between the piping flanges not to move the gasket from the sealing surface and so as not to damage the sealing surface.

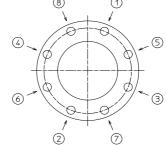
•Please use a commercially available joint seat gasket (3.0 t).

- - •Please use expanded graphite joint sheet for steam piping.
  - •Please inquire about spiral gaskets.
- 2 Insert the set bolt toward the piping side from the product side.
- 3 Confirm whether the lateral movement of piping is within the allowable range.

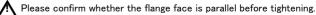


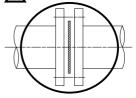
## 3. Tightening of the bolts

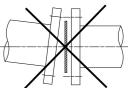
### The order of bolt tightening.



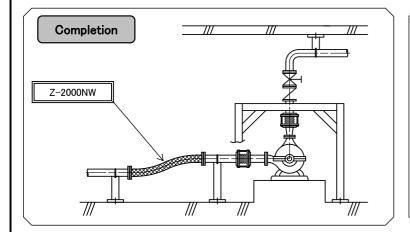
- 1 Tighten the bolts diagonally and equally.
- 2 Tighten the opposite side of flange with same wav.
- 3 When you use the bolt and nut made of stainless steel, please apply lubrication.







The sealing surface of this product forms by 2 layers of compressed bellows. Note that too much tightening and/or uneven tightening of bolts mingt cause leakage.



# **NOTES**

- 1) Where the water hammer generate in the piping system, the flexible joint might be damaged. Take appropriate impact prevention measures.
- 2) Carry out the welding work of the piping before installing the flexible joint. If you have to carry out the welding work after installing the flexible joint, take ground the welding electricity, also put a protective cover around the flexible joint so that the welding current does not flow into the piping system.
- 3) Please select the pipie size not to exceed 3m/s of flow velocity. (inside diameter base)

- 4) In case of corrosive fluid for stainless steel, ZTF series products (fluoro-resin bellows) are recommneded
- 5) In case of steam application, spiral wound gasket shall be recommended. Please use our genuine gaskets. So, let us know whether our spiral wound gasket shall be attached or not before placing order.